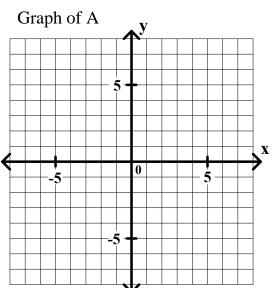
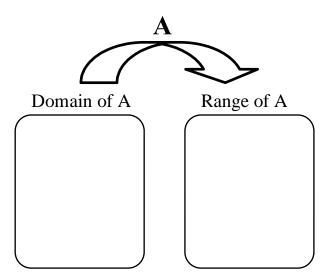
General Algebra II Review Unit 6 page 1 Given relation A = { (-3, 4), (-1, 4), (0, 5), (2, -1) }

1. Graph relation A.

2. Complete the mapping diagram for relation

A.

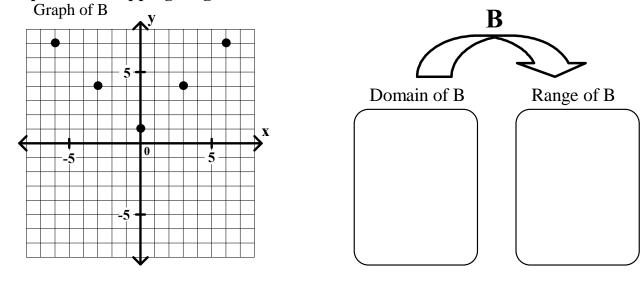




3. Is relation A a function?

Given relation B graphed below.

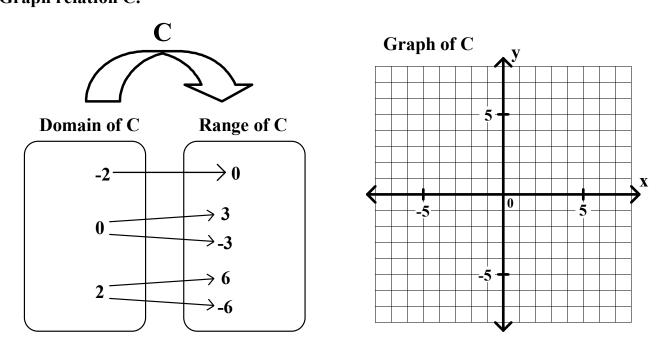
- 4. Describe relation B using the listing method.
- B = _____
- 5. Complete the mapping diagram for relation B.



6. Is relation B a function?

Given relaton C defined using a mapping diagram below.

- 7. Describe relation C using the listing method.
- C = _____
- 8. Graph relation C.



9. Is relation C a function?

 Given: Function G = { (x,y) : y = 2x - 3 } . Evaluate each of the following.

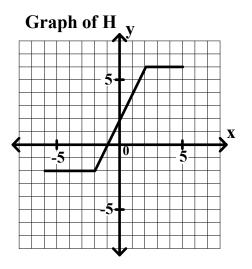
 10. G(3) = _____
 11. G(0) = _____
 12. G(-4) = _____

Given the function H defined by this graph.

- 13. What is the domain of H? _____
- 14. What is the range of H?

Evaluate each of the following.


- 15. H(3) = _____
- 16. H(0) = _____
- 17. H(-4) = _____



Bill walks for 30 seconds at a constant speed of 5 feet per second. Let t represent his walking time (in seconds) and d(t) represent the distance he has walked (in feet). Answer each of the following.

18. Make a table giving t and d(t) every 5 seconds from t = 0 to t = 30.

19. Graph function d.



20. Write an equation giving d(t) in terms of t.

21. What is the domain of function d?

23. Evaluate d(20). What does d(20) represent in terms of the problem?

22. What is the range of function d?


24. If d(t) = 20, then find the value of t. Describe what this value of t represents in terms of the problem.

General Algebra II Review Unit 6 page 4

Larry has a part-time job. He can work up to 24 hours a week. He gets paid \$6.00 per hour. Let t represent the number of hours he works. Let P(t) represent his total pay.

25. Make a table giving t and P(t) every 4 hours from t = 0 to t = 24.

26. Graph function P.



27. Write an equation giving P(t) in terms of t. _____

28. What is the domain of function P?


30. Evaluate P(12). What does P(12) represent in terms of the problem?

29. What is the range of function P?

31. If P(t) = 12, then find the value of t. Describe what this value of t represents in terms of the problem. Penguin Island is 30 miles due west of Port City. A Ferry sails from Port City to Penguin Island at a constant speed of 12 miles per hour. Let t represent the time in hours that the Ferry has been sailing. Let D(t) represent the distance in miles that the Ferry is from Penguin Island.

32. Make a table giving t and D(t) every half hour from t = 0 until the Ferry reaches Penguin Island.

33. Graph function D.



34. Write an equation giving D(t) in terms of t. ______

- 35. What is the domain of function D?
- **37.** Evaluate D(1.25). What does D(1.25) represent in terms of the problem?
- 36. What is the range of function D?

38. If D(t) = 6, then find the value of t. Describe what this value of t represents in terms of the problem.


General Algebra II Review Unit 6 page 6

A rectangular water tank is 8 feet long, 6 feet wide, and 5 feet deep. The tank is half-full initially and water is pumped into the tank at 10 cubic feet per minute until the tank is full. Let t represent the time that water has been pumped into the tank (in minutes). Let f(t) represent the depth of the water in the tank (in inches). Answer each of the following. Show your process neatly organized.

39. How long will it take to fill the tank? _____

40. Make a table giving t and f(t) every 4 minutes from t = 0 until the tank is full.

41. Graph function f.



42. Write an equation giving f(t) in terms of t.

43. What is the domain of function f?

45. Evaluate f(6). What does f(6) represent in terms of the problem?

44. What is the range of function f?

46. If f(t) = 55, then find the value of t. Describe what this value of t represents in terms of the problem.